



Uruguay One UN Coherence Fund Annual Project Narrative Progress Report

Reporting Period: 1 January - 31 December 2009

Submitted by: Susan McDade, United Nations

Resident Coordinator in Uruguay

Contact information: susan.mcdade@undp.org

Programme No: B

MDTF Office Atlas No: 66242

Programme Title: Technical assistance for the design of public policies that promote sustainable production and employment.

Implementing Partners:

Office of Planning and Budget (OPP)
Ministry of Labour and Social Security (MTSS)
Ministry of Livestock, Agriculture and Fisheries
(MGAP)

Ministry of Housing, Land Use Planning and Environment (MVOTMA)

Programme Duration (in months): 24

Start date¹: 7 Aug 2008

End date: 17 Aug 2010 (expected)

Original end date

Revised end date, if applicable

Operational Closure Date², if applicable:

Budget Revisions/Extensions:

List budget revisions and extensions, with

approval dates, if applicable

Country and Thematic Area

Uruguay, Sustainable production and development

Participating Organization(s):

FAO, UNEP and UNIDO

Programme Budget (from the Fund):

FAO	352,030
UNEP	42,051
UNIDO	772,005

¹ The start date is the date of the first transfer of funds from the MDTF Office as Administrative Agent.

² All activities for which a Participating Organization is responsible under an approved MDTF programme have been completed. Agencies to advise the MDTF Office.

I. PURPOSE

Programme Description:	This project was developed as one of the objectives of the One UN Programme 2007-2010 "Building Capacities for Development" in Uruguay. This project will support the achievement of human development by improving the capacities to develop public policies through: the design of technical data that support strategic production strategies for the long-run, the generation of forest resources data, the enhancement and strengthening of business recovery policies, support the development of a strategy for cooperative production, and the design of technical environmental data that support production strategies for the long-run.			
Development Goal:	UNDAF 1. By 2010, the country will have made progress in the generation of the capacity to incorporate knowledge, innovation and diversification in the production of goods and services aimed at sustained and sustainable growth.			
Outcome:	One UN Programme 1.2 "Public policies on productive promotion have been strengthened."			
Outputs and Key Activities:	 Technical information and inputs generated for the design of mechanisms that enhance strategic productive production for the long run. Information and inputs generated for the improvement of policies directed to the sustainable management of forest resources. Information, inputs, and capacity created for the generation and implementation of a policy that supports the recovery of businesses, job creation, and restructure of production. Capacity generation for the implementation of a Guarantee Fund for the "Red C3" through the implementation and evaluation of a pilot process. Diagnostic and development strategy for the cooperative sector elaborated and disseminated. Technical information and inputs generated for the design of mechanisms that enhance strategic productive production with an environmental basis for the long run. 			

Outputs for the Joint Project B and their relation to the One UN Programme and the UNDAF

UNDAF 1. By 2010, the country will have made progress in the generation of the capacity to incorporate knowledge, innovation and diversification in the production of goods and services aimed at sustained and sustainable growth.

One UN Programme 1.2 Public policies on productive promotion have been strengthened.

Joint Project B: Technical assistance for the design of public policies that promote sustainable production and employment.

Output 1.
Technical
information and
inputs generated
for the design of
mechanisms that
enhance strategic
productive
production for the
long run.
(UNIDO)

Output 2.
Information and inputs generated for the improvement of policies directed to the sustainable management of forest resources.

(FAO)

Output 3.
Information, inputs, and capacity created for the generation and implementation of a policy that supports the recovery of businesses, job creation, and restructure of production (UNIDO)

Output 4.
Capacity
generation for the
implementation
of a Guarantee
Fund for the "Red
C3" through the
implementation
and evaluation of
a pilot process.
(UNIDO)

Output 5.
Diagnostic and
development
strategy for the
cooperative sector
elaborated and
disseminated.
(UNIDO)

Output 6.
Technical
information and
inputs generated
for the design of
mechanisms that
enhance strategic
productive
production with an
environmental
basis for the long
run.
(UNEP)

II. RESOURCES

Participating UN Organization(s)	Approved Joint Programme Budget	Approved Transfers to PUNOs (2008)	Approved Transfers to PUNOs (2009)
FAO	352,030	115,357	195,756
UNEP	42,051	8,025	26,108
UNIDO	772,005	147,606	479,917
Total:	US\$ 1,166,086	US\$ 270,988	US\$ 701,781

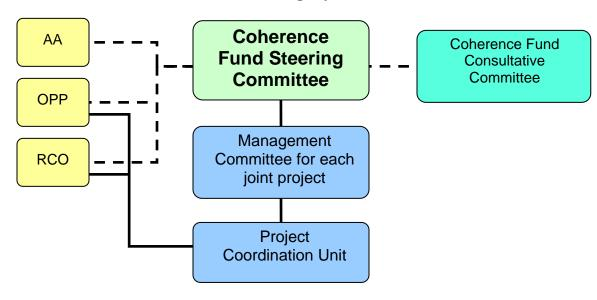
III. IMPLEMENTATION AND MONITORING ARRANGEMENTS

To support the One UN Programme, the Government and the UNS in Uruguay agreed to establish the Uruguay One UN Coherence Fund; a common, un-earmarked, development fund, under the leadership of the Resident Coordinator. The Uruguay One UN Coherence Fund supports the coordinated resource mobilization, allocation and disbursement of donor-contributed resources for the unfunded elements of the One UN Programme.

The Uruguay One UN Coherence Fund has several governance mechanisms to ensure proper management of funds, supervision of project execution, and monitoring of results. The mechanisms are: The Coherence Fund Steering Committee, The Coherence Fund Consultative Committee, The Management Committees, and the Administrative Agent (AA).

The members of the Management Committee are: Office of Planning and Budget (OPP), Ministry of Labour and Social Security (MTSS), Ministry of Livestock, Agriculture and Fisheries (MGAP), Ministry of Housing, Land Use Planning and Environment (MVOTMA), the Resident Coordinator's Office (RCO), the executing agencies (FAO, UNEP, UNIDO) and the associated UN Agencies (ECLAC, ILO, UNDP).

Governance mechanisms for the Uruguay One UN Coherence Fund.



IV. RESULTS

Main achievements in the year:

- In general, all activities established by the Project for 2009 were completed; these
 activities were dedicated to enhance sustainable production and employment in the
 country.
- The various activities in its outputs are aimed at strengthening state capacities in terms
 of developing tools and to improve information available for decision making with respect
 to Production (Book Value chains and the completion of census both in Recovered
 Enterprises or Cooperatives) and Employment (Employment Observatory and
 Consulting Center for the National Institute of Employment and Professional Training,
 INEFOP) progressively incorporating environmental sustainability in the formulation of
 Public Policy (Recovered Enterprises).

Main difficulties found in the year of implementation:

- The achievement of outcomes 1 and 6, which link the aspects of production with environmental sustainability, needed substantial coordination, and some activities were not performed with the depth needed to achieve the desired implementation of crosscutting issues within the Project.
- Other difficulties found lay in the different times of implementation of the policies when various State institutions are involved, such as output 4 (Red C3). Although it has the political support of its authorities, it is having difficulties of operational implementation that provoke delays in the effective implementation of the Pilot.

Output 1. Technical information and inputs generated for the design of mechanisms that enhance strategic productive production for the long run. (UNIDO)

Results Obtained

- The main goal of this output is to generate new statistics that allow a regular monitoring of the business and employment dynamics through time. As an approximation to the objective a initial pilot phase covering the period 2005-2008 was conducted. For this purpose a business monitoring panel was constructed based on the indicators of business demography from the administrative records of the BPS.
- The preparation of an Observatory for business and employment dynamics was achieved with the assistance of the Economic Commission for Latin America and the Caribbean (ECLAC) and the Ministry of Labor of Argentina. Definition of functioning, physical space and equipment of the Observatory on the basis of an agreement between the OPP and the BPS.
- A workshop analyzing methodological issues of the Observatory was held, followed by a press conference, for the launch of the Observatory in November 2009.



Press conference of the ODEI (Liberty Building, August 20, 2009)


framework the this component four consulting firms were hired to analyze and quantify for four specifics sectors: a) the demand of qualifications for the following years, according to the estimation of the levels of business activity and identifying sectors from which workers may have compatible skills. The sectors were as follows: (Automotive Industry, Information Technology and Communications (TICs), Pharmaceutical Industry, Industry of woodworking), b) the existing training abilities to meet the demand for skills characterized in

the previous section. These reports serve as input to the work of INEFOP. In this framework the participation of government officials in specialized Seminars abroad have been funded.

- A Book of Value Chains in Uruguay was printed. The Productive Cabinet was involved in its elaboration; this group is formed by the Ministry of Industry, the Office of Planning and Budget, the Ministry of Labor, the Ministry of Agriculture and Fisheries, in coordination with the Ministry of Economy and Finance. From these ministries, technical representatives were appointed who worked on the development of the following value chains: Oilseeds, Information Technology and Communications, Wood, Meat, Dairy Products, Renewable Energy, Pharmaceuticals and Automotive Industry. At this point a book including a second set of supply chains will be printed: Poultry, Swine, Citrus, Textiles as well as Bio & nanotechnology. A third book with recommendations and measures to lift the restrictions on growth and encourage their potential will be printed.
- The project also supported the Human Genomics Seminar, as part of the "200 years of Darwin's birth" with infrastructure, trips and hiring an international consultant that discussed about the opportunities for Latin America that link the technological development with natural resources.
- Other lines of work performed under this output was to support the Defense Commission of Competiveness of the Ministry of Economy and Finances to develop studies on the price chain of slaughter cattle and the potato productive value chain.
- The Competitiveness Program for Conglomerates and Productive Chains (PACC) from the OPP, the conglomerate support programme (PACC PYMES) from the Ministry of Industry, Energy and Mining, and the Investment Law and work from the Productive Cabinet were evaluated as public policies to promote development.

Main Impacts

Improved information available for decision making on public policies for promoting production and its link with Employment.



Output 2. Information and inputs generated for the improvement of policies directed to the sustainable management of forest resources. (FAO)

- With the forest survey in 2009, approximately 160,534 hectares in the different subbasins (South-East, Coastal zone, and North of the country) were surveyed. This output projects that for January 2010 240,800 hectares of the forest will be achieved.
- The main achievements to date, a total of 975 plots in different regions, 414 in the North, 283 in the South-East and 278 in the coastal zone of the country. In the different regions plots have been relieved with planted and native forest that presented the following percentage distribution by region. In the North and coastal zone, 79% of planted forest and 21% of natural forest was found, while in the Southern region the ratio is matched to find 49% planted forest against 51% of natural forest.
- The methodology that is being applied will allow for this information to be updated in the future by utilizing the same sample points (plots) at different times. In the permanent plots a re-measurement can be done in 5 years time in the planted forest; while in the natural forest, measurement can be done in 10 years. The survey had a sampling error of less than 10% probability level of 95%.
- Planted forest plots are circular and vary from 6 to 18 meters in radius, while the native forest plots are rectangular, 20 meters long and 10 meters wide. The gathered information relates to general information about the plot, distances, coordinates of the point sample, characteristics of planted forest, teamwork, water, wildlife, relief, soil, vegetation, non-timber plant products, flora, environmental problems, maintenance and structure of forests, fire, health, invasive species and measurement of the plots.
- This information will provide useful details of planted forests, aspects related to the
 quantitative characteristics of the masses (distribution of the number of feet, base areas,
 stock, growth, technological qualities, production, etc.), the conservation of the masses,
 as well as its ecological and environmental functions. Information will be collected for the
 elaboration of MFC of indicators (Sustainable Management of Temperate and Boreal
 Forests [Montreal Process]).
- The fieldwork was performed by three teams; one for the North Central Region, one for the Coastal zone and one for the South-East. Each team consisted of four people in total, a Team Leader, an expert on flora and soil, and two assistants.



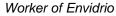
The fieldwork team forest Resources

- The project will survey approximately 1,463 plots in total; a 20% reduction than originally projected. This is due to reasons of uncertainties occurring in the field work (time of transfer, access problems and identification of plots, broken vehicles and weather problems).
- Finally, a number of recommendations were developed for improving the process: to give greater publicity to the local component, provide more information to the owners of the fields where the plots are randomly selected, improve data entry programme and consider changes of performance in future measurements, as it shows differences in accessibility as in the prior information of the owners of the land for planting forest respect to the native forest.

Output 3. Information, inputs, and capacity created for the generation and implementation of a policy that supports the recovery of businesses, job creation, and restructure of production. (UNIDO)

- The Recovered Enterprises Unit, operating within the Ministry of Labor, was created to facilitate the assistance to businesses whose workers had taken over its production, management, and in some cases ownership.
- Diagnosis-census of 26 companies and projects was conducted in coordination with the Ministry of Housing, Territorial Planning and Environment (MVOTMA) to include the environmental component of the survey.
- Consultancies (15) were held in various areas to support enterprises: quality, legal, marketing and sales, business plans, human resources and management.
- Legal solutions to the obstacles that several companies faced are being explored as well
 as improving their organization, supporting them in improving the forms of governance
 and improving their market position. Also some enterprises were able to consolidate and
 to undertake an analysis of economic and environmental viability among others.







Workers of CODEMUR Rosario

Output 4. Capacity generation for the implementation of a Guarantee Fund for the "Red C3" through the implementation and evaluation of a pilot process. (UNIDO)

This document summarizes progress during 2009 for implementation of the Uruguay C3 Transaction Network.

Project objective

 Transaction Network for Commerce Credit Circuit (C3) Uruguay is a tool to promote access to credit for Small and Medium Enterprises as a strategy to achieve local economic development, increase liquidity for working / labor capital, promote new sources of employment, develop greater entrepreneurship, and promote competitiveness of enterprises.

Agreements

- The project is run by the Productive Development Directorate (DIPRODE) under the Microfinance Programme for Production Development.
- A framework cooperation agreement between DIPRODE and Social Trade Organization (STRO) Foundation was established for the provision of technical advice and services.
- There have been initial cooperation funds with contributions from: STRO Foundation, UNIDO, Inter-American Development Bank (IDB), and DIPRODE.
- The Board of the Bank of the Republic of Uruguay approved on September 2009 their participation in the following roles: manager network settings, and endorsements / guarantees issuer.
- Institutional support of the Uruguayan Chamber of Credit Unions Capitalization (CUCACC) was obtained. This institution will actively participate in the Network, giving credit to the users to operate within the system.
- Institutional support of Public Enterprises and Organizations of the State (National Telecommunications Administration [ANTEL]; National Fuel, Alcohol, and Cement Administration [ANCAP]; State Waterworks [OSE], National Electric Factories and Transmission Administration [UTE], BPS, Tax General Directorate [DGI], National Port Administration [ANP], National Mail Administration [ANC]) to serve as recipients of payments within the system. The agreements are in process of finalization.
- Finally, with the intention of activating the C3 Transaction Network Uruguay in the short term, the Ministry of Economy and Finance made the institutional decision to conduct a financing pilot project for MSMEs supplying the State suppliers.

Documents generated

- The C3 team has prepared the following documents as a basis for project implementation:
 - Action Plan.
 - Operating Rules of Transaction Network C3.
 - Design of the legal entity that will operate the Network.
 - Business Plan.
 - Commercial Plan.
 - Accounting System Design of Network Management.
 - Manuals of internal and external procedures.
 - System Operating instructions for participants of the Network.
 - Proof of transactions.
 - Contracts for membership of the participants.
 - Framework Agreement with Support Institutions.
 - Specific agreement with Support Institutions.
 - Framework Convention Microfinance institutions issuing guarantees.
 - Specific agreement with microfinance institutions issuing guarantees.
 - Framework Agreement with collection and payment networks.

- Specific agreement with collection and payment networks.
- Communication tools (Institutional catalog, CD, Cover Letter, interactive demo, presentations and Flash, Web Page (www.c3uruguay.com.uy), Design of release events, Folders, Brochures, Banners).

The investments referred below, have been co-financed by UNIDO, IDB, and DIPRODE.

- Human Resources: a team has been hired to lead and conduct the operational area of the Red C3 Uruguay; a Transaction Administration Coordinator, a Help Desk, a clerk, a Risk Area Coordinator, a Risk Senior Analyst, and a General Coordinator of the project.
- VeriSign Certification: The system used by the Network Transaction C3 Uruguay will be certified by VeriSign, used by major banking institutions worldwide. This certificate gives security to the system users who are accessing the correct site, thus preventing theft of passwords.
- System quality Testing: testing of quality system is being conducted in order to offer 100% software tested by experts.
- On Friday 20 November 2009, in DIPRODE, the executive unit of the Micro Finance Program for Production Development, the Production Cabinet, the Bank of the Republic and Uruguay STRO Foundation conducted the "Presentation of the C3 Transaction Network in Uruguay".
- Event speakers included:
 - Minister of Economy and Finance, Mr. Alvaro Garcia.
 - Minister of Labor and Social Security, Mr. Julio Baráibar.
 - Senator of the Republic, Mr. Eduardo Bonomi.
 - Director of DIPROD, Ms. Martha Jauge.
 - Director of Republic Bank, Mr. Angel Penaloza.
 - Microfinance Programme Coordinator, Mr. Enrique Baráibar.
 - Director of the Office of Planning and Budget, Mr. Martin Dibarboure.



• To access the press releases concerning the event, photos and audio from the speakers, you can access the site www.c3uruguay.com.uy.

Output 5. Diagnostic and development strategy for the cooperative sector elaborated and disseminated. (UNIDO)

Results Obtained

- Cooperative Census was conducted in the framework of an agreement signed between the OPP, the Honorary Commission of the Cooperativism (CHC), the Uruguayan Confederation of Production Cooperatives (CUDECOOP) and The National Institute of Statistics (INE).
- INE, with assistance of this Project, provided technical direction of the II National Census
 of Cooperatives and Rural Development Societies, conducted from October 2008
 through November 2009. Eleven pollsters, two critics and two fieldwork supervisors were
 provided by the project as well as the needed information technology resources to
 process, store and analyze data.
- The census began with a universe of 1,577 cooperatives which reported having economic or social activity until November 2007; of these, 1,077 were censed completely. The remaining did not respond, were not located, or were reported as not having economic or social activity at the time of the census. The distribution of cooperatives by Department, is as follows:

Distribution of units with complete response according to type and Department. December 2009

	MODALITY								
		Savings and		Social					
DEPARTMENT	Agricultural	Credit	Consumers	Coop.	Medical	Odontology	Production	Housing	Total
ARTIGAS	4	1	1	4	2	2	1	2	17
CANELONES	17	0	1	5	11	4	12	42	92
CERRO LARGO	5	3	0	0	2	1	3	5	19
COLONIA	15	3	0	0	3	4	5	18	48
DURAZNO	1	0	2	0	1	2	4	12	22
FLORES	2	1	0	0	1	1	2	5	12
FLORIDA	3	2	1	2	1	1	5	9	24
LAVALLEJA	3	2	0	1	1	1	8	8	24
MALDONADO	6	6	1	6	1	1	0	14	35
MONTEVIDEO	14	42	16	17	3	2	138	341	573
PAYSANDU	8	0	1	8	0	2	4	16	39
RIO NEGRO	5	1	1	1	2	2	3	11	26
RIVERA	1	0	0	0	2	2	0	2	7
ROCHA	4	0	0	2	1	2	2	2	13
SALTO	9	0	1	3	0	1	9	17	40
SAN JOSE	6	0	0	1	2	3	3	9	24
SORIANO	6	2	0	0	2	2	4	9	25
TACUAREMBÓ	6	0	0	1	1	1	5	13	27
TREINTA Y									
TRES	2	1	0	0	1	1	2	3	10
Total	117	64	25	51	37	35	210	538	1,077

This information shows the economic contribution of the cooperative sector to the country, information that was not updated since 1991. From these data the sector can complement the Cooperative Development Plan and establish future strategic guidelines.

Output 6. Technical information and inputs generated for the design of mechanisms that enhance strategic productive production with an environmental basis for the long run. (UNEP)

- Reports of the economic sectors prioritized by the Production Council were completed while incorporating an environmental dimension in their development.
- This output was effectively articulated with Output 3, of recovered enterprises where the environmental variable was included in the Census that was conducted.
- Technical specialists from project provided recommendations on the treatment of industrial effluents for the recuperated enterprises. In this case it was done for the company Cardboard and Paper of Pando and for the former tannery URUVEN.
- With this output, courses on business support were planned to the recovered enterprises on sustainable production with the aim of providing theoretical and practical knowledge to promote their eco-efficient management.
- In the programming for the work of the World Bank for the next five years, a line of financing and restructuring of production of environmental basis for these businesses was included.









Cardboard Machine

V. FUTURE WORK PLAN

Output 1. Technical information and inputs generated for the design of mechanisms that enhance strategic productive production for the long run. (UNIDO)

- Continuing with the elaboration of the Observatory for business and enterprises dynamics.
- Generate the results and publications.
- For February 2010, the book from a second set of supply chains will be printed: Poultry, Swine, Citrus, Textiles & Bio-and nanotechnology. Adding to this product is the publication of a book including the measures to be implemented by the first value chains analyzed, allowing the restrictions for growth to be address and to encourage their potential.
- Continuing supporting the work of the productive cabinet in times of change from one administration to another.

Output 2. Information and inputs generated for the improvement of policies directed to the sustainable management of forest resources. (FAO)

Complete the survey and closing with the output final report.

Output 3. Information, inputs, and capacity created for the generation and implementation of a policy that supports the recovery of businesses, job creation, and restructure of production. (UNIDO)

• Conclude the consultancies to improve the performance of the recovered companies.

Output 4. Capacity generation for the implementation of a Guarantee Fund for the "Red C3" through the implementation and evaluation of a pilot process. (UNIDO)

Conclude training of personnel to operate the Network Transaction C3 Uruguay.

Output 5. Diagnostic and development strategy for the cooperative sector elaborated and disseminated. (UNIDO)

 Drafting of final report of census results and their dissemination in a seminar or presentation.

Output 6. Technical information and inputs generated for the design of mechanisms that enhance strategic productive production with an environmental basis for the long run. (UNEP)

- Continuation of training courses to members of the recovered enterprises.
- Development of a guide of the efficient use of water for the dairy sector and good practices with the feedlot sector.

VI. MONITORING

Expected results	Indicators	Status/measure
Output 1. Technical	Study on value Chains in Uruguay	Completed
information and inputs	Observatory on Entrepreneurship.	Operational
generated for the design of mechanisms that enhance strategic productive production for the long run.	Sectors for which roundtables were held.	1. Automotive 2. Information Technology and Communications 3.Pharmaceutical 4.Woodworking
Output 2. Information	 Hectares surveyed by the project 	160,534
and inputs generated for the improvement of policies directed to the sustainable	Plots surveyed by the project	975 (total) 414 (North) 283 (South-East) 278 (Coastal)
management of forest	 Percentage of Planted Forest – North 	79 %
resources.	 Percentage of Planted Forest – South-East 	49 %
	 Percentage of Planted Forest – Coastal 	79 %
	 Percentage of Natural Forest – North 	21 %
	 Percentage of Natural Forest – South-East 	51 %
	Percentage of Natural Forest – Coastal	21 %
Output 3. Information,	Census of Recovered Enterprises	Completed
inputs, and capacity	 Number of Recovered Enterprises censed 	26
created for the generation and implementation of a policy that supports the recovery of businesses, job creation, and restructure of production.	Number of Consultancies – workshops delivered	15
Output 4. Capacity	Existence of Red C3	Operational
generation for the	 Amount of Guarantees approved 	Not Available
implementation of a Guarantee Fund for the "Red C3" through the implementation and evaluation of a pilot process.	Number of Guarantees approved	Not Available
Output 5. Diagnostic	Cooperative Census	Conducted
and development	Cooperatives Censed	1.077
strategy for the cooperative sector elaborated and disseminated.	National Development Plan	

Expected results	Indicators	Status/measure
Output 6. Technical information and inputs	 Incorporation of environmental sustainability in the Recovered Enterprises census. 	Achieved
generated for the design of mechanisms	 Production Council reports incorporate environmental sustainability. 	Achieved
that enhance strategic productive production with an environmental basis for the long run.	Guide on the efficient use of water for the dairy sector.	Not available

VII. ABBREVIATIONS AND ACRONYMS

ANTEL National Telecommunications Administration
ANCAP National Fuel, Alcohol, and Cement Administration

ANC National Port Administration
ANP National Port Administration
BPS Social Provision Bank

CFCC Coherence Fund Consultative Committee
CFSC Coherence Fund Steering Committee

CND National Development Corporation

CUCACC Uruguayan Chamber of Credit Unions Capitalization
CUDECOOP Uruguayan Confederation of Cooperative Entities

DaO Delivering as One
Tax General Directorate

DIPRODE Productive Development Directorate

FAO United Nations Organization for Food and Agriculture

INE National Institute of Statistics

INEFOP National Institute of Employment and Professional Training

MDTF Multi-Donor Trust Fund

MGAP Ministry of Livestock, Agriculture and Fisheries

MIEM Ministry of Industry, Energy, and Mining MSMEs Micro, Small, and Medium Enterprises

MTD Ministry of Tourism and Sports

MTSS Ministry of Labour and Social Security

MVOTMA Ministry of Housing, Territorial Planning and Environment

OPP Office of Planning and Budget

OSE State Waterworks

PACC Support Programme to Conglomerates and Productive Chains

PUNO Participating United Nations Organization

RCO Resident Coordinator's Office STRO Social Trade Organization

UNED USE TRACE OF STREET

UNEP United Nations Environment Programme

UNIDO United Nations Industrial Development Organization

UNRC United Nations Resident Coordinator

UNS United Nations System

UTE National Electric Factories and Transmission Administration